

5 D GLOBAL SCHOOL engage experience excel

Dayanand Nagar, opp. Nehru Stadium, Ghaziabad

### HOLIDAY HOMEWORK CLASS V-C (Session: 2022 – 23)

### NAME: .....CLASS: .....

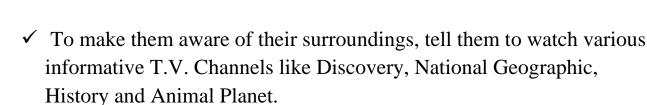
#### "We did not inherit the earth from our ancestors, we have borrowed it from our children."

#### **Greetings!**

It is summer vacation time again, a time to relax as well as fruitfully occupy the children in various scholastic and co-scholastic areas. Keeping this in mind, our teachers have painstakingly designed interesting Projects / Assignments for children to be completed during the summer vacation. This would encourage in-depth learning, strengthen concepts, and prepare ground for improved academic output. As parents, kindly motivate and lend support to your children and ensure that they complete the given work well-in-time and to the best of their ability. Your encouragement can make a huge difference to the ultimate learning outcome of these projects. We would be happy if parents encouraged children to work on their own.

#### Please note the following: -

✓ Make your child read Hindi and English story books and children's Science magazines as much as possible so that each child can contribute to the school magazine in some way or the other.



- ✓ To enhance their creative talent, motivate them to draw / paint, make PPT presentations on any family celebration or any activity / place / concept that interests them.
- ✓ Last but not the least, practice English and Hindi handwriting.
- ✓ Let these assignments / projects be fun filled so that learning is always a pleasurable activity for our young children.

We look forward to your co-operation.

# Happy Summer Holidays.

Enjoy the summer with your close ones.



SUBJECT TEACHERS CALL: ENGLISH : 7503516474 (MS. PREETI) HINDI: 8800574828 (MS. SHREESHEE) MATHS: 9958835122 (MS. AKSHITA) UNIT OF INQUIRY: 8851970982 (MS. MEGHA) FRENCH: 9968800704 (MR.KAPIL) SANSKRIT: 9971931476 (MS. SHOBHA) SOCIAL SCIENCE: 8860220364 (MS. BHAWNA PANDEY)

# **ENGLISH:** Make a collage with the help of newspaper, old magazine cutting, to represent water conservation on A3 Sheet. For reference: -HINDI स्वनिर्मित हिंदी शब्दकोष (वर्णमाला - क से झ तक) १. उद्देश्य क. विदयार्थियों का हिंदी पठन-पाठन के प्रति रुझान उत्पन्न करना। ख. विद्यार्थियों का शब्द भंडार विकसित करना । ग. विदयार्थियों की लेखन क्षमता विकसित करना। घ. विदयार्थियों के बौदधिक कौशल का विकास करना । गतिविधि: अपनी क्रियात्मकता का प्रदर्शन करते हुए स्वनिर्मित हिंदी शब्दकोश का निर्माण करें - (hindi dictionary) जिसका प्रयोग आप आसानी से समय-समय पर करते रहें। निर्देश:

- शब्द सीमा : 80-100

- शब्द चयन : (आप अपनी हिंदी पुस्तक 'रिमझिम' का चयन कर सकते हैं |

- सामग्री : आसानी से उपलब्ध( डायरी, अभ्यास पुस्तिका)
- शब्दार्थों के लिए डिजिटल माध्यमों का प्रयोग करें, तथा व्याकरण की पुस्तकों का भी सहारा ले सकते हैं |
- २. अपनी अभ्यास पुस्तिका में 8 से 10 पेज सुलेख अभ्यास करें-

### छात्र प्रतिदिन समाचार पत्र पढ़ें

https://youtu.be/AegLn291SFo


## **MATHS**

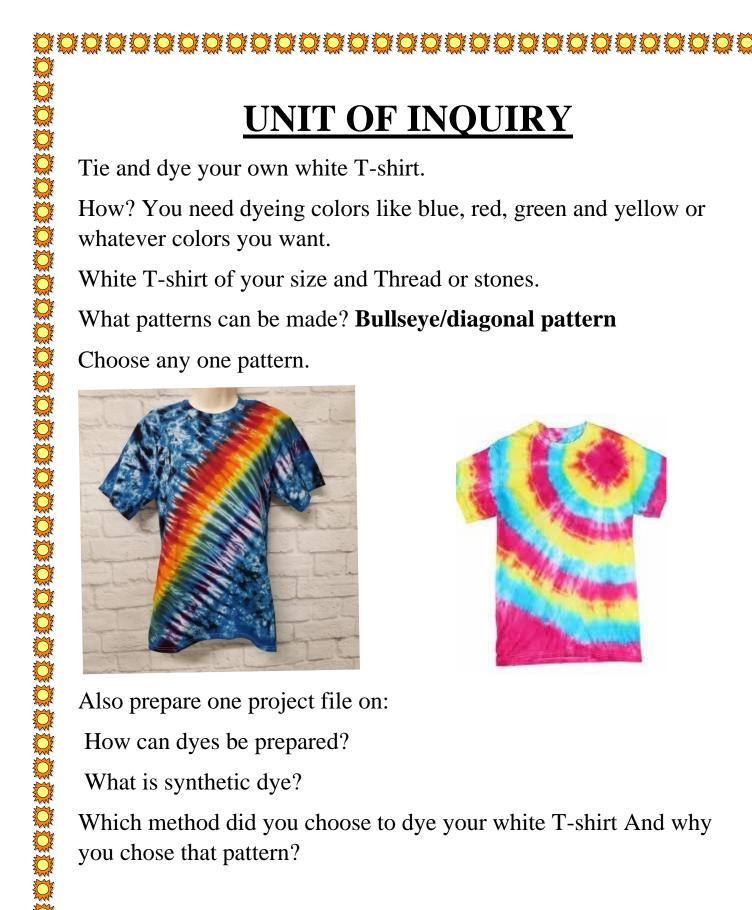
Make Math Fun – Add a splash of art

- Students need to make a shape as they want, for example Triangle, Square, Rectangle or Circle.
- Then draw different kinds of lines such as parallel, rays, intersecting lines and shapes and colour it.

• Create some questions related to art.

One sample is given below:





## 

# **SOCIAL SCIENCE**


Find out the name of countries and its famous places of any 1 region from the following

- 1. Polar regions
- 2. Deserts
- 3. Grass lands
- 4. Equatorial

### And mention

- 5 tourist attractions
- How to reach that place from your location.
- Design a travel brochure with all the information you have collected on any one place mentioned above

## Example of Travel Brochure



# **FRENCH**

Draw the Eiffel Tower with the help of a toothpick.

### For reference: -



# **SANSKRIT**

1-\_एक रचनात्मक संस्कृत कार्य पुस्तिका (SANSKRIT WORK BOOK) बनाकर एकवचन ,द्विवचन,बहुवचन में लड़का-लड़की और अन्य वस्तुओं के चित्रों द्वारा समझाइए |

2- यू ट्यूब की सहायता से कोई भी गीत संस्कृत में कंठस्थ कीजिए | (शिशु गीत, वर्णमाला गीत आदि)